

FEATURES



Innovative, Uniquepatented designs



Greenpro certified, recycled aluminum 6063 alloy T6 tempered



Sophisticated engineering



Very High performance



Made completely in India



Offices | Residences Hospitals | Institutes | Universities **Smart Cities | Airports** Retail | Hotels Railway & Metro Stations









BENEFITS



Ultra Fast installation on site



Minimum manpower on site



Very Economic pricing



Highly Customizable as per requirements



Modularity - Modifiable even post-installation



Relocatable



Minimum Turn-around-time



Minimum components- better logistics & maintenance



Made in India, future availability of components



Caters to Sustainable project requirements



New Custom MODULAR solutions designed as per your requirements



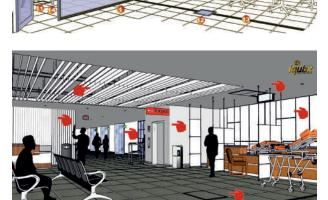
3 Patents




Awards & Recognitions



80+ Greenpro Registrations









100+ Design Registrations



amazon

ABRAJ

AECOM

A artizen

MAERSK

































G.

GOWRA

O.P. Jindal Global University



Fullerton

WATERFALL RESIDENCES

Reliance

Industries Limited

)ne

كَلِيَّةُ غُمَانَ لَطَبَ الْأَسْتَانَ

Oman Dental College

WAVE

India









IndianOil

Baroda BNP PARIBAS

SIEMENS

SPACETIME
























































We help

architects, designers, contracters & end-users to create dream interiors through our innovative, sustainable & highly customizable modular solutions. We can provide custom modular solutions as well

- Modular baffle ceilings
- Ceiling trap doors
- Glass partition systems
- Office & Meeting pods
- 12 Doors
- Door frames 13
- Demountable partition systems
- Dry wall cladding partitions
- Open modular frame structure system
- Work stations leg systems
- Floor Trunking System Floor Junction Box, Floor box, Floor Raceways
- Miscellaneous Panelings, Skirting Boards, Corner Guard, Transition Profile, Modular Partitions

All copyrights, trademarks, Intellectual property rights, patents reserved in name of IQUBX pvt ltd and its directors. Any copying of logo, images, designs, product designs without explicit written permission of the directors of IQURX pvt ltd shall be a punishable offense. All the product designs are IPR protected.



BFC2 120 x 41.5 mm

Patented baffle

Changeable 4mm material finish on 3 surfaces

Flexibility of changing finishes later

Lacquered glass

Cork

ACP sheet

Laminated MDF

Veneer

Printed vinyl Edge lit acrylic

Greenpro certified

6063T6 Aluminium alloy (Recycled)












changeable 4mm finishes to create unique dynamic ceilings







BFC3 Any height x 39mm

Baffle of any height possible Creative shaping Acoustic NRC as per infill material 12mm material finish ACP sheet


Mineral tiles

Acoustic board Pre Laminated particle board Veneer / laminate / cork on WPC Gypsum board with wall paper Printed vinyl






Truss construction of BFC3





Conversion of standard extrusion tubes into a baffle with proprietary clips is possible









BFC4 100 x 25

Any RAL shade, wooden powder coat anodized finishes

Conversion of standard extrusion tubes into a baffle with proprietary clips is possible

100 x 50

150 x 75

200 x 50

size of any available generic section in market

Patented

Innovative

Innumerable exotic finishes

Flexible & creative shapes / sizes

Greenpro certified by IGBC

Support from 2 or more

main sections for framina

FIXING A CEILING TRAP DOOR

Trapdoor outer Section

These are being widely used in interior projects like residential towers, apartments & villas, Universities Malls, Hospitals, Hotels, Airports & offices, across the country and being exported as well


board, POP ceilings, / ACP / Laminate / Veneer on WPC / WPC / wooden / louvered. IQUBX


trap doors can even be retrofitted in place of old wooden trapdoor opening.

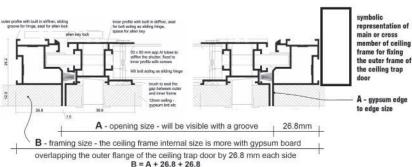












GUIDELINE FOR GIVING DIMENSION OF TRAP DOOR WHILE ORDERING

- The order should be given for A, opening size of gypsum
- Care should be taken by ceiling contractor to do the framing support 26.8mm inside from all sides of gypsum opening, against which ceiling trap door outer frame may be fixed with screws etc
- Ideally, the ceiling trap door should be procured beforehand and fixed to the ceiling frame before fixing of gypsum board. The actual size of opening will be 26.8mm shorter on all four sides.

CTD25

Latest design with strong construction, modifiable on site, minimum groove of just 2mm to 3mm visible around shutters, ideal for super big size trap doors

Unique design worldwide

IPR protected - patented

Any Custom sizes

Big sizes (Largest made 18' x 8' till now)

Light weight

Strong shutters don't warp

Only thin groove visible - 2 to 3 mm

Any material finish 12mm

(Gypsum / MR board / ACP / Laminate / Veneer on WPC / WPC / wooden / louvered)

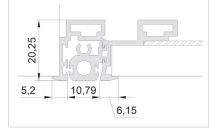
6063T6 Aluminium alloy (Recycled)

Greenpro certified by IGBC



CTD23

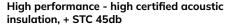
Patented, with flange of approx 5mm and proprietary continuous aluminium hinge. Maintenance free












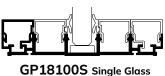
Flexible glass configuration - can accommodate single, double and DGU Glass configurations just by shifting or using different mouldings 8, 10, 12 mm toughened glass - single, double 11.5 to 21.5 mm laminated glass and more VIG (DGU) glass from 18mm - 60mm


Upgradable from single glass to double or VIG glass easily at any time,

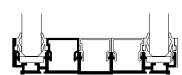
if evolving requirements of user require higher sound insulation, without changing the system

Simpler logistics by using the same system throughout a project



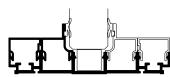







GP18100D Double Glass





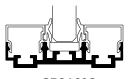
GP18100V VIG/DGU Glass



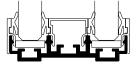




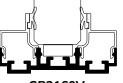




GP2160S Single Glass



GP2160D Double Glass



GP2160V VIG/DGU Glass

GP1750 / GPC1750

17 x 50 mm

Slim section

Double colour design with half base & half moulding visible

Can have large plain glazed surfaces or grid / crittall design in any shape and size option

True mechanical grid joinery

For 8 - 12 mm toughened float glass - single













GPC1415

14 x 15 mm

Faux grid section for use from both sides of glass

True mechanical joinery

Can be used to create screens, planters, table base

Greenpro certified

6063T6 Aluminium alloy (Recycled)





GPC2060

20 x 60 mm

Very strong

Can be opened from one side usable for exterior fixed windows and facade

Flexible grid shape and size grid/crittall design in any shape & size option

True mechanical grid joinery

For 4 - 8 mm toughened float glass - single













GP1436 14 x 36 mm

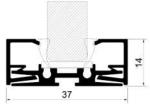
Ultra Slim section

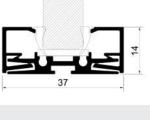
Side mouldings allow chamfered joinery of frame

Can have large plain glazed surfaces

True mechanical joinery

For 10 - 12 mm toughened float glass - single



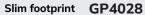




GPSL Series Sliding Partitions GPSL01 14 x 45 mm **GPSL-GD03** 26 x 40 mm/60 x 40 mm







Can be opened from one side - usable for exterior fixed windows & facade

Double lock in moulding

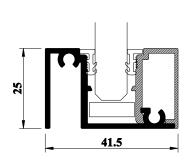
High sound insulation

For 10-12 mm toughened float glass - single



40 x 28 mm







GP2510 25 x 41 mm

GP2512 25 x 50 mm

High sound insulation

10-12 mm glass - single

Greenpro certified

6063T6 Aluminium alloy (Recycled)







Any size upto 12' x 12' (or even more)



High Acoustic Insulation (average 30dB - 40dB)



Flexible configuration of glass/solid walls, finishes, sizes

(FINISHES - Acoustic, Laminate, Veneer, Writable Lacquered Glass, Fabric, Soft board, Cork)



Ventilated



Air Conditioning Option



Flat Pack -**Knockdown Delivery**



Easy to fabricate & assemble in any workshop

(Modular construction in 6063T6 Aluminium alloy properitary sections)



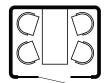


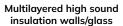
SINGLE **SEATER**






FOUR SEATER



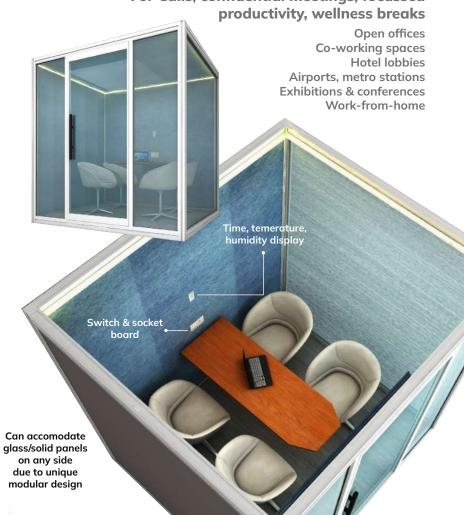






MODULAR PHONE BOOTHS OFFICE WORK PODS MEETING PODS WORK-FROM-HOME PODS

For Calls, confidential meetings, focussed productivity, wellness breaks



ідиьх ∰

MODULAR GLASS STILE DOORS





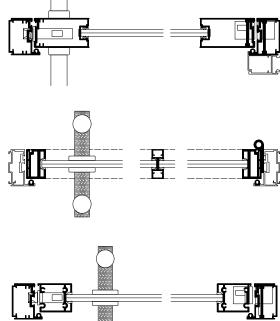












GD03 lock & hinge stile 26 x 40 mm rail 60 x 40 mm

10mm glass, butterfly hinge, H handle with built-in lock Single glass & Ultra slim des Very strong c Can be made Drop-seal & r

GD04

DF03-50, single

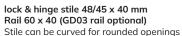
concealed hinge,

H handle with

dead lock

10mm glass,

Single glass 8-10 mm
Ultra slim design
Very strong construction & joinery
Can be made into a sliding door & partition
Drop-seal & multiple lock/handle options
Versatile & creative Grid design options with
true mechanical joinery

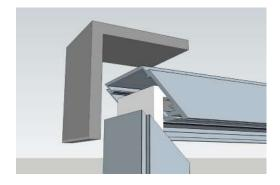


Single glass 8-10 mm
Slim design
Drop-seal & multiple lock/handle options
Hardware options-drop-seal, concealed/
butterfly hinge











ідиьх 🕸

MODULAR DOOR FRAMES







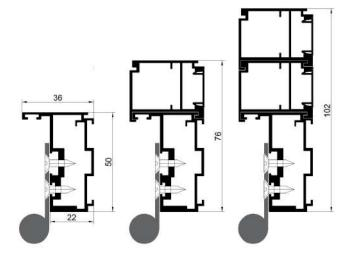












DF02

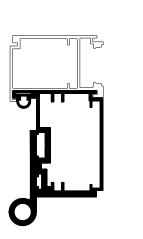
36 / 22 x 50

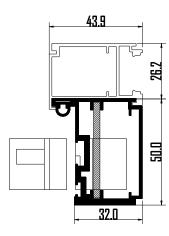
76, 102 ... (50+26xn) mm

14 mm rebate

Strong sturdy independent construction
Can be used for glass, solid partitions, as well as masonry
Modular extension in multiple of 26 mm can be used on 50 mm base section for different width of door frame

Accommodates any door upto 45 mm - aluminium or flush wooden doors Double acoustic seal provision for high sound insulation





DF03

42.5 / 31.5 x 50

76, 102 ... (50+26xn) mm

11 mm rebate

Strong sturdy independent construction
Can be used for glass, solid partitions, as well as masonry
Modular extension in multiple of 26 mm can be used on 50 mm base section for different width of door frame

Accommodates any door upto 45 mm - aluminium or flush wooden doors Can accommodate concealed hinge

ідиьх ∜

DEMOUNTABLE SOLID PARTITIONS

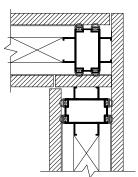
Post & rail with panels Modular construction

Very fast installation

Panels can be changed, removed & refixed to allow maintenance

Panels fixed with gaskets on frame for high acoustic insulation

Continuous cavity for conduits, other services & acoustic insulation



CORNER DETAIL

WPO3P PLAN

50 x 44 vertical post 25 x 10 hook section

2 mm to 12 mm groove

skin can be any 6 -12 - 25 mm thk or other thickness material like

prelaminated particle board, HPL, laminated ply or MDF, lacquered

glass pasted on mdf, soft board etc

60 x 9 rail fixed to post rebate with


25 mm wide continuous cavity for conduits, acoustic insulation and other services





























edge detail with a stone, wood or any other material, 18 to 20mm thick jamb engineered aluminium section with high bending strength forming the vertical post, 50 x 50 section with high bending strength forming the vertical post 50 x 50 engineered aluminium section with high bending strength can be used to hang loads with silicon fill for water proofing DWP01P DRY CLADDING PARTITION aluminium bracket with allen nut bolt for fixing horizontal PLAN AND EDGE DETAIL members of frame to posts vertical grooves between panels section with high bending channel system to support stone panel and lock stone strength forming the rail, below simultaneously and show as anodized or 38 x25, to be used olv if relevant places gap behid panel to carry aluminium bracket fixed with frame and to floor / roof in the system, any 18 to 20mm material like stone, bison DWP01P DRY CLADDING board, tiles pasted on 10mm substrate board, HPL etc **ROOM PARTITION** can be used, as dry wall cladding on existing surface or SECTION DETAIL frame, or from both sides to create a partition

with multiple stone panels in height





iqubx **®**DRY WALL CLADDING

Dry wall cladding system can clad stone, tiles pasted on a board, cement board etc on existing surface

Dry wall cladding along with IQUBX open frame structure system can create partition walls for dry or wet areas

Easy to access services like plumbing etc by removing & refixing panels

Dry & modular construction makes it very fast to install, completely relocatable, modifiable

Can be used for creating dry partition walls in hotel / residential / Makeshift and permanent hospitals / offices



Dry wall cladding system used with onyx stone and backlighted with LED is extensively being used in residential & hospitality sectors.

ідиьх ∰

OPEN MODULAR FRAME STRUCTURE

GMR Hyderabad Airport Partition 80' x 25' Made in operational airport conditions





Highly modular construction

Quick install & uninstall

Strong sturdy Modular Joinery with minimum tools

Completely reusable, relocatable, modifiable

Good load bearing strength to mount accessories like fans, ACs, racks, partitions, doors etc

Greenpro certified

6063T6 Aluminium alloy (Recycled)

Use Cases

Industries & sheds (PEB) for office cabins, stores etc

Mall (for kiosks & Retail spaces)

Airports, Railway stations, Metro stations (for kiosks, Retail outlets)

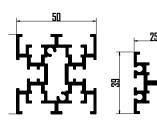
Exhibitions (Stalls & Booths)

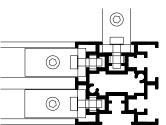
Offices (for office booths, floating conference rooms, even complete offices)











Main frame made of 50 x 50 IQUBX aluminium green certified proprietary section of Open Frame Rack Structure System. This is fixed to walls & floor with expansion bolts, creating strong Independent standing framing

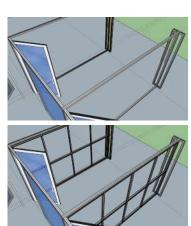
Strong modular joinery doesn't require drilling holes etc for bracket fixing, making it feasible for repositioning brackets as per requirements. This allows easy modification and reuse/relocation

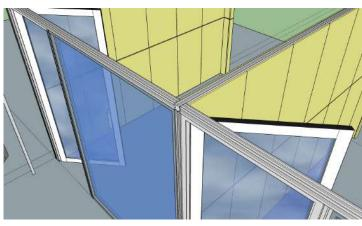












ідиьх ∜

UNDERSTRUCTURE

WSL01 WSLSQ55 WSLT60 WSGD03

Completely Aluminium

Versatile, Strong & sturdy

Modular knock-down

Modifiable on site

Beams act as raceways

Dual colour possible due to compound legs











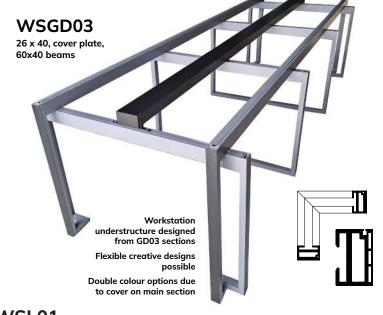




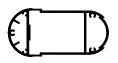




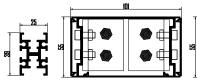




WSL01 Tapered Leg 75/45 x 40 mm



Workstaion Raceways Beams





ідиьх ∜

FLOOR TRUNKING SYSTEMS

Floor Junction Box

Can accommodate floor finishes like stone, tile, wood, carpet etc

Patented unique 3 component modular design

Any size, odd shapes

Assemblable and Modifiable on site

Good load bearing strength

Usable in Offices, Airports, Railway stations. Malls or even Residences

Greenpro certified

6063T6 Aluminium alloy (Recycled)





JB022 L/D/H (Lid / Double lid / Hinged)

for bigger sizes and floor finishes upto 19mm high load bearing 30 mm collar depth, ideally 60 mm ht onwards sizes of even 600 x 600 or more

JB023 L/D/H (Lid / Double lid / Hinged)

for medium sizes and floor finishes upto 10mm medium load bearing 20 mm collar depth, ideally 50 mm ht onwards sizes upto 450 x 450 recommended

IB22 & IB23 have similar construction, but different collar depth & load bearing capacity

FB01 Electric Floor Box

Modular customized flexibility

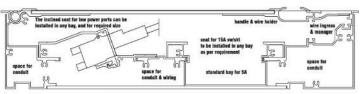
55mm ht, length upto 2400 mm

Continuous failproof hinge

Width with any number of bays, first bay of 165 mm, additional bays of 93 mm each x n

Two bay 258 x 258 mm can be retrofitted in existing floor boxes Greenpro certified

6063T6 Aluminium alloy (Recycled)



IQUBX FB01 electrical floor box outlet - 2 bay section





FB02 Electric Floor Box

Modular customized flexibility

95mm ht, length upto 2400 mm

Continuous failproof hinge

Width 1 bay 158, 2 bay 258 mm

Upto 10mm floor finish in lid

Greenpro certified

6063T6 Aluminium alloy (Recycled)





wood Unobstructed floor finish with high load capacity, doesn't squeak or creak Recyclable certifed Green Building Material Ideal for LEED Projects means



entry of dust, mites, bugs, rodents which may damage the wires and cause disease



No loose covers no accidents no tripping



Most economical solution as no wastage and can be self fabricated on site



Seam less, clean, aesthetic flooring for a

contemporary interior






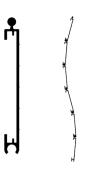
RW011 Floor Cable Raceway 45 x 150

45 mm ht. 150 mm wide, stackable in width 150,300.... Can be laid exposed to floor finish, on walls, partitions Snap-fit lid for easy access & maintenance of cabling





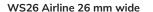





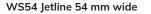
Can be used from reverse side as well to accommodate different 4mm finishes: Lacquered glass Cork ACP sheet Laminated MDF Veneer Printed vinyl Edge lit acrylic Glass / ceramic mosaic tiles
















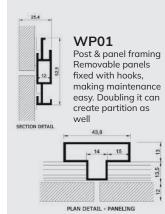


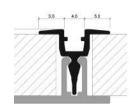

















WP02

Simple snap-fit paneling system Base channel on existing frame or surface Snapfit top channel Easily changeable panels



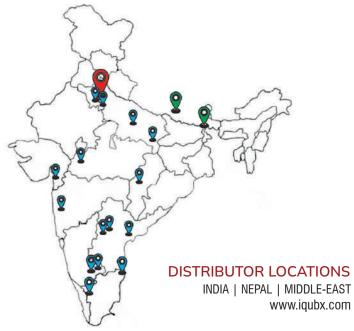


Give us a review

WE HELP

architects, designers, contracters & end-users to create dream interiors through our innovative, sustainable & highly customizable modular solutions. We can provide custom modular solutions as well











IQUBX Landing Page

IQUBX PVT LTD

Plot No 22, Khasra no 27/10 Industrial Area, Nangli Sakrawati Near Campa Cola Factory Najafgarh, New Delhi 110043

Iqubx Innovation Experience Center G6, Ground Floor, Khasra No 405, Mehrauli-Gurgaon Rd, Ghitorni, New Delhi 110030

www.iqubx.com

https://www.facebook.com/iqubx/

https://www.linkedin.com/company/iqubx/

https://www.instagram.com/iqubx/

PUBLISHED OCTOBER 2024

All copyrights, trademarks, Intellectual property rights, patents reserved in name of IQUBX pvt ltd and its directors. Any copying of logo, images, designs, product designs without explicit written permission of the directors of IQURX pvt ltd shall be a punishable offense. All the product designs are IPR protected.